

# INVESTOR PRESENTATION

Financial results for the 2024

March 2025





## **APLISENS** is...

APLISENS Group is a provider of industrial measurement and control equipment solutions, serving over 100 countries. They manufacture a wide range of devices for measuring pressure, pressure difference, level, temperature, and flow, which are utilized across various industries. The company owns pressure and temperature laboratories accredited by the Polish Centre for Accreditation (PCA), offering calibration services for pressure transducers, pressure difference transducers, and temperature sensors. Additionally, they have a laboratory for large flows dedicated to calibrating flow meters. As a result, APLISENS' key products are considered as fully-fledged equivalents to those of global leaders in the industry.

- RECIPIENTS RELATED TO WATER MANAGEMENT AND ENVIRONMENTAL PROTECTION,
- OIL AND GAS EXTRACTION AND TRANSMISSION,
- SHIPBUILDING INDUSTRY,
- ENERGY AND HEATING,
- PETROCHEMICALS AND CHEMICAL INDUSTRY.
- HEAVY INDUSTRY, MINING, METALLURGY,
- RENEWABLE ENERGY SOURCES HYDROPOWER PLANTS, BIOGAS PLANTS, GEOTHERMAL, WASTE INCINERATION PLANTS,
- TRANSPORTATION INDUSTRY FUEL THEFT PREVENTION SYSTEM COMPONENTS,
- FOOD INDUSTRY,
- GAS INDUSTRY,
- PAPER INDUSTRY,
- PHARMACEUTICAL INDUSTRY,
- GLASS INDUSTRY,
- AUTOMOTIVE INDUSTRY.





# **Key Industries**





FLOWMETERS

**REGIONS** 

POLAND, EUROPEAN UNION, EGYPT, KAZAKHSTAN



INTELLIGENT PRESSURE TRANSMITTERS

INTELLIGENT TEMPERATURE TRANSMITTERS

TEMPERATURE SENSORS

REGIONS

MIDDLE EAST, UNITED KINGDOM, BRAZIL, UNITED STATES



**SHIPBUILDING INDUSTRY** 

CERTIFICATE DNV. ATEX

ANALOG PRESSURE TRANSMITTERS

ANALOG DEPTH SENSORS

**REGIONS** 

EUROPEAN UNION, SOUTH KOREA, INDIA



**ENERGY AND HEATING** 

**CERTIFICATE ATEX. SIL** 

INTELLIGENT PRESSURE TRANSMITTERS

INTELLIGENT TEMPERATURE
TRANSMITTERS

TEMPERATURE SENSORS

REGIONS

POLAND, EUROPEAN UNION, KAZAKHSTAN



PETROCHEMICALS AND CHEMICALS

CERTIFICATE ATEX SIL

INTELLIGENT PRESSURE TRANSMITTERS

INTELLIGENT TEMPERATURE
TRANSMITTERS

**TEMPERATURE SENSORS** 

REGIONS

KAZAKHSTAN, EUROPEAN UNION, SOUTH-EAST ASIA

ATEX - Certification for explosive environments, MID - Applications related to metering, SIL - Applications related to safety systems, DNV - Certification for maritime applications, PZH - Certification for contact with drinking water.



# **Key Industries**

HEAVY INDUSTRY, MINING, METALLURGY
CERTIFICATE ATEX

ANALOG PRESSURE TRANSMITTERS INTELLIGENT TEMPERATURE TRANSMITTERS

**FLOWMETERS** 

**FLOWMETERS** 

**REGIONS** 

POLAND, KAZAKHSTAN, CHINA, AUSTRALIA, REPUBLIC OF SOUTH AFRICA



**RENEWABLE ENERGY SOURCES** 

**CERTIFICATE ATEX** 

ANALOG DEPTHSENSORS

**INTELLIGENT PRESSURE** 

**TRANSMITTERS** 

ANALOG PRESSURE TRANSMITTERS

**FLOWMETERS** 

REGIONS

**EUROPEAN UNION, POLAND** 

INTELLIGENT DEPTH SENSORS

INTELLIGENT PRESSURE TRANSMITTERS

TEMPERATURE SENSORS



**GAS INDUSTRY** 

CERTIFICATE ATEX. MID

INTELLIGENT PRESSURE TRANSMITTERS

INTELLIGENT TEMPERATURE TRANSMITTERS

**TEMPERATURE SENSORS** 

**REGIONS** 

POLAND, EUROPEAN UNION, KAZAKHSTAN, TURKEY, UNITED STATES, UNITED KINGDOM



**AUTOMOTIVE INDUSTRY** 

**NO CERTIFICATE** 

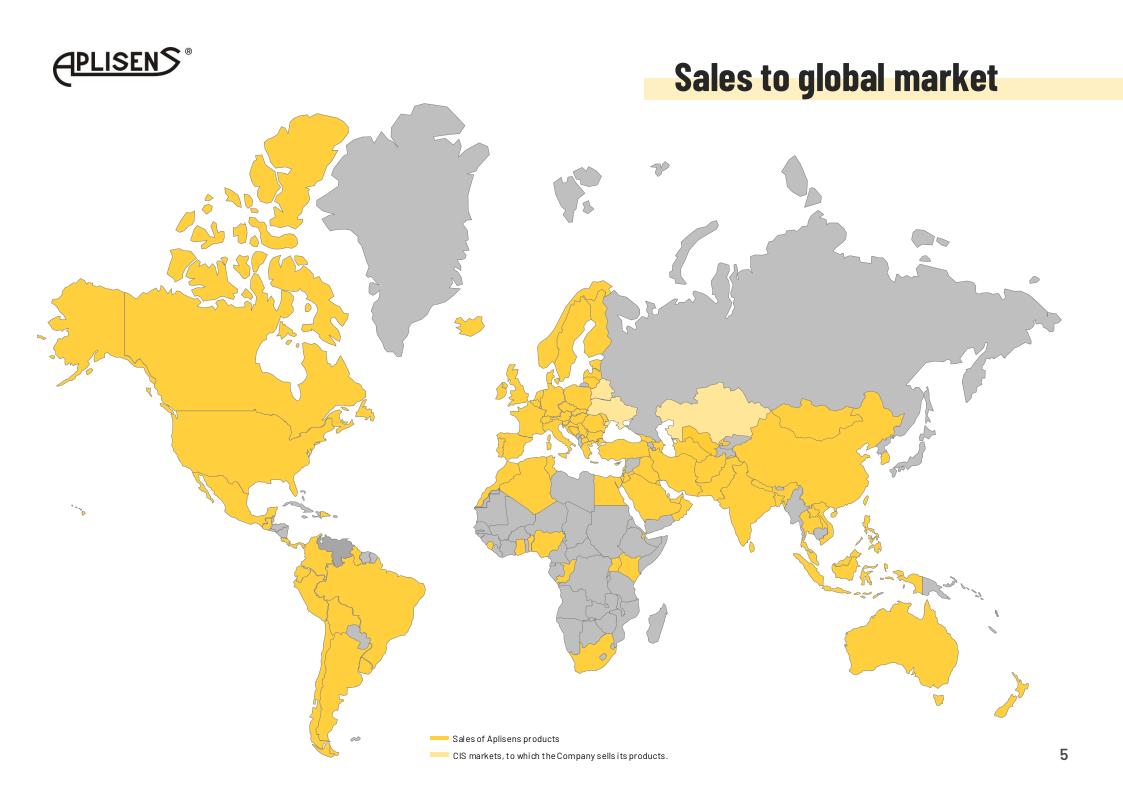
TEMPERATURE SENSORS

ANALOG PRESSURE TRANSMITTERS

REGIONS

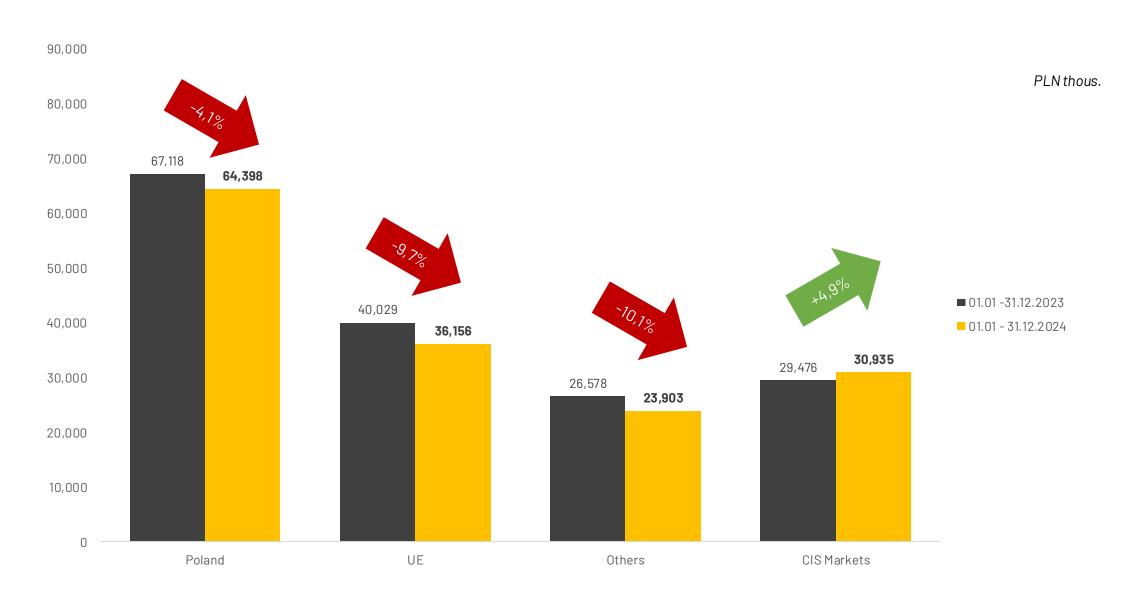
**EUROPEAN UNION, POLAND** 

4



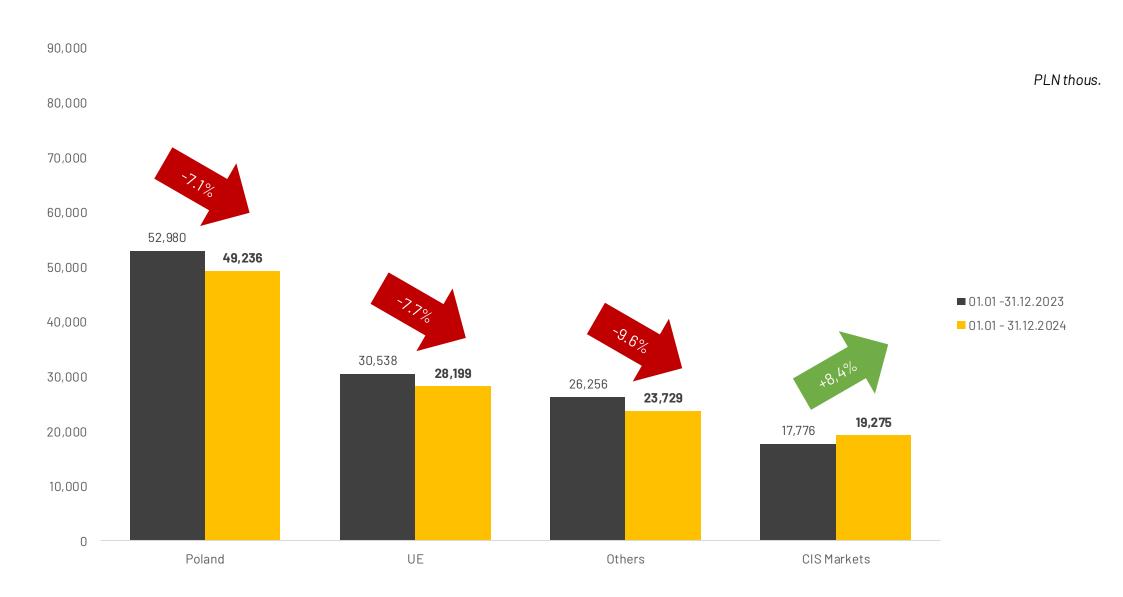


# Sales of the group by markets





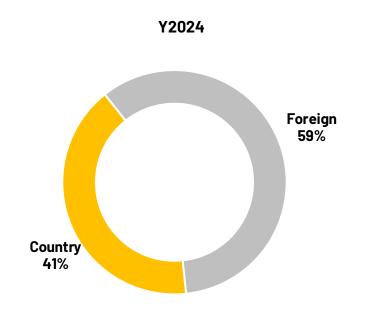
# **Unit sales by markets**

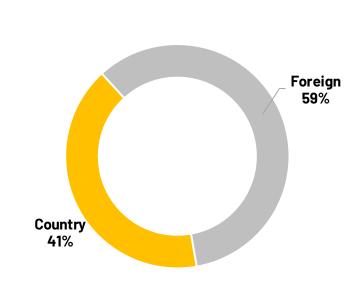




# **Geographic structure of sales**

Y2023





Geographic structure of sales (PLN thous.)	01.01 - 31.12.2024	01.01 - 31.12.2023
Country	64 398	67 118
Foreign	90 994	96 083
Total	155 392	163 201



# **Selcted financial data**

P&L (PLNm)	01.01- 31.12.2024	01.01- 31.12.2023	Change %
Sales revenues	155.392	163.201	-4.8%
EBIT	26.031	40.201	-35.2%
EBITDA	34.778	47.619	-27.0%
Net profit	21.651	33.013	-34.4%
Depreciation and amortisation	8.747	7.418	17.9%
Net cash from operating activities	26.978	38.018	-
Net cash in investing activities	-12.881	-25.547	-
Net cash in financing activities	-16.624	-9.472	-

Balance sheet (PLNm)	31.12.2024	31.12.2023	Change %
Non-current assets. including:	118.903	112.672	5.5%
Tangible fixed assets	87.968	84.035	4.7%
Intangible assets	16.101	13.778	16.9%
Goodwill	10.063	10.063	0.0%
Deferred tax assets	2.978	2.999	-0.7%
Current assets, including:	117.929	119.471	-1.3%
Inventories	75.223	71.546	5.1%
Trade and other short-term receivables	19.715	20.433	-3.5%
Other short-term financial assets	8.939	10.913	-18.1%
Cash	14.052	16.579	-15.2%
Equity	223.837	214.570	4.3%
Non-current liabilities	1.282	1.344	-4.6%
Current liabilities	11.713	16.229	-27.8%
Total assets	236.832	232.143	2.0%



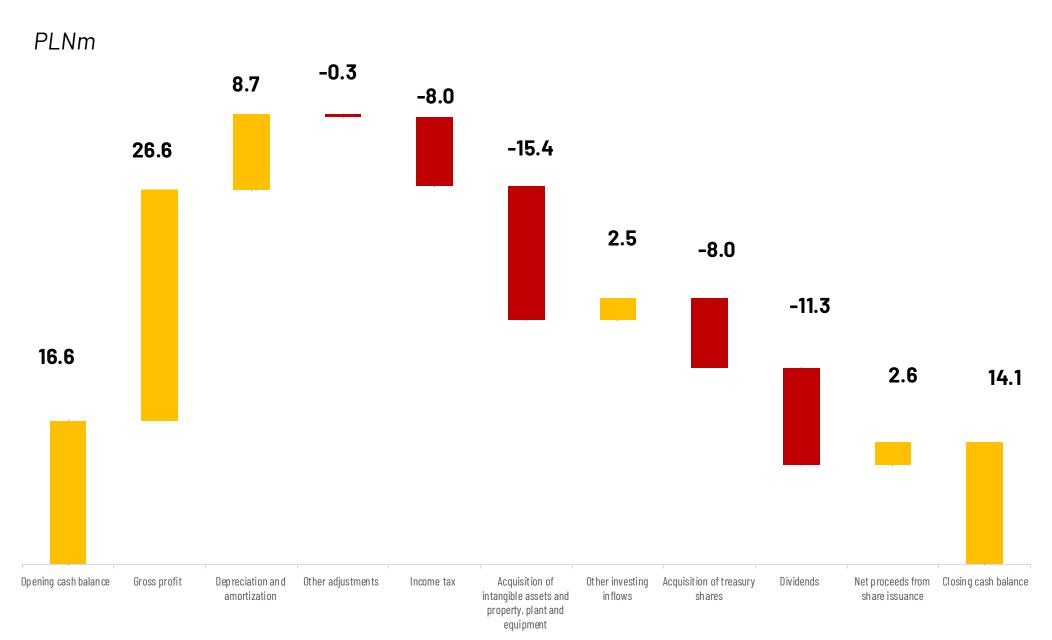
# **Key ratios**

Profitability ratios	01.01- 31.12.2024	01.01- 31.12.2023	Change in Percentage Points	Leverage ratios	31.12.2024	31.12.2023	Change in Percentage Points
Gross profit margin	36.93%	41.71%	-4.78	Debt to total assets ratio	5.49%	7.57%	-2.08
EBIT profit margin	16.75%	24.63%	-7.88	Debt-to-equity ratio	5.81%	8.19%	-2.38
EBITDA profit margin	22.38%	29.18%	-6.80	Stock market ratios	31.12.2024	31.12.2023	Change %
Net profit margin	13.93%	20.23%	-6.30	EPS*(in PLN)	2.01	3.04	-33.95%
Profitability ratios	31.12.2024	31.12.2023	Change in Percentage Points	EV/EBITDA*	5.88	5.05	16.49%
ROA* (Return on Assets)	9.14%	14.22%	-5.08	P/E*	9.66	7.42	30.21%
ROE* (Return on Equity)	9.67%	15.39%	-5.72	P/BV	0.93	1.14	-18.02%

\*Annualized Ratios, Excluding Treasury Stock

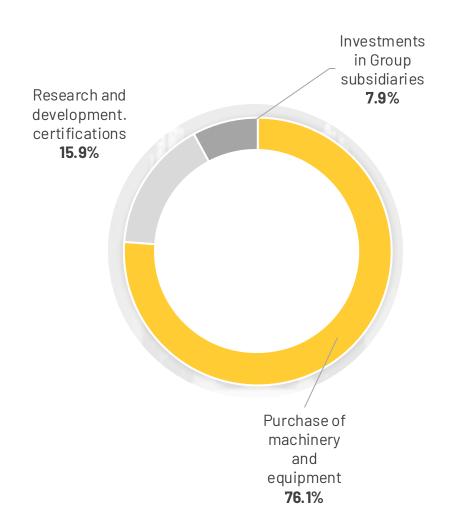


## **Cash flow**





# **Investment expenditures**

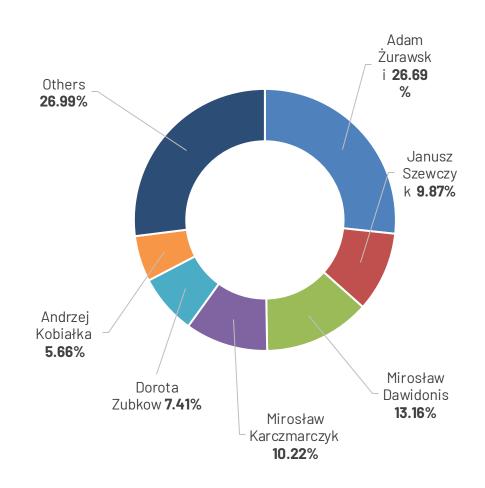


Investment expenditures for the period (01.01-31.12.2024 PLN thous.)				
Purchase of machinery and equipment	11 669			
Research and development. certifications	2 442			
Investments in Group subsidiaries	1 214			
TOTAL:	15 325			



# Shareholding structure and stock price

#### STATUS AS OF 27.03.2025 (WITHOUT RELATED PERSONS)



#### APLISENS STOCK PERFORMANCE COMPARED TO WIG (LAST 12 MONTHS)



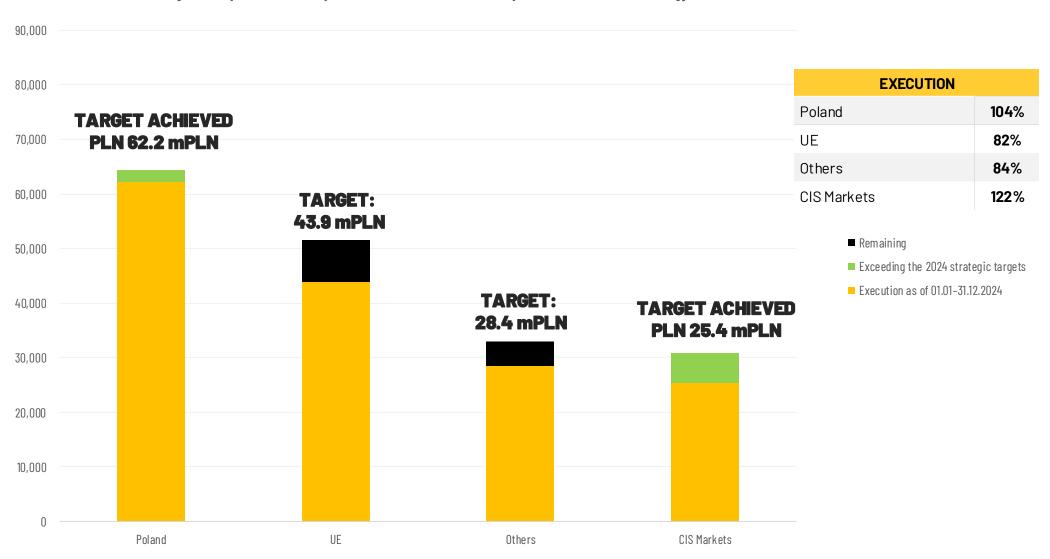
Number of shares:	11 135 113
Stock price (18.03.2025):	21.00
Market cap (excluding treasury stock)	233.84
Free float:	26.99%
P/E* (market share price/earnings per share):	10.46
P/BV* (market share price/book value):	1.04
EV/EBITDA:	6.59

As of March 18, 2025



# **Strategy for 2023–2025**

### Chart illustrating the Group's 2024 revenue performance in line with the assumptions of the 2023-2025 strategy







This material has been prepared by Aplisens S.A. ("Company").

Reproduction, distribution, and transmission of this presentation in other jurisdictions may be subject to legal restrictions, and individuals to whom it may reach should familiarize themselves with any such restrictions and comply with them. Failure to comply with these restrictions may constitute a violation of applicable law. This presentation does not contain a complete or comprehensive financial or commercial analysis of the Company, and it does not present its position and perspectives in a complete or comprehensive manner. The Company has prepared the presentation with due diligence; however, it may contain certain inaccuracies or omissions.

In the scope that includes statements about the future, this presentation is solely informational and should not be treated as an offer or recommendation to enter into any transactions. Therefore, it is recommended that any person intending to make an investment decision regarding shares issued by the Company rely on information disclosed in official communications from Aplisens S.A. in accordance with the applicable laws governing the Company.





## **APLISENS S.A**

ul. Morelowa 7 PL - 03-192 Warsaw e-mail: aplisens@aplisens.pl NIP: 113-08-88-504

Central:

tel. +48 22 814 07 77 fax. +48 22 814 07 78

Management Office: tel. +48 22 814 07 77 w 127

## **INVESTOR RELATIONS**

Grzegorz Grelo MakMedia

e-mail: g.grelo@makmedia.pl tel.: +48 600 450 074



www.akcjonariat.pl